
## ✓ Suitable for loading up to 12 t

- ✓ Can be mounted in groundwater
- ✓ Lower weight than concrete and steel
- ✓ Various connection surfaces DN 100 / 150 / 200
- Investment security thanks to a 15-year warranty







# **Carat XXL Underground Tank**

up to 122,000 litres


#### **Benefits**

- ✓ Suitable for loading up to 40 t
- ✓ Can be mounted in groundwater
- ✓ Lower weight than concrete and steel
- ✓ Various connection surfaces DN 100 / 150 / 200
- ✓ Available with DN 300 connection as
- Available with a second tank dome as an option
- Investment security thanks to a 15-year warranty









DN 300

connection on end face on request

telescopic dome shaft suitable for loading.

Q Webcode G5304

Illustration shows Carat

XXL 12,000 gallon with

#### **Dimensions**

Volume	Width B	Length L	Height H	Height H <sub>tot</sub>	Height of dome shaft	Internal Ø of dome shaft	Weight	Order#
2,250 gallons	80" (6'-8")	137" (11'-5")	82" (6'-10")	106" (8'-10")	24" (2')	26" (2'-2")	838 lbs	370005
2,650 gallons	88" (7'-4")	139" (11'-7")	90" (7'-6")	114" (9'-6")	24" (2')	26" (2'-2")	1005 lbs	370006

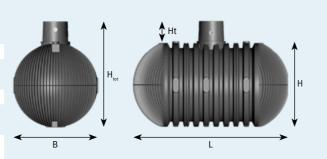
#### Distributed by:



#### Technical data

Max. earth covering (without groundwater vehicle loading) 6' 6.7"						
Max. axle load	3.5 to (7,716 lbs) with 2.2 to cast iron cover, 12 to (26,456 lbs) with telescopic dome shaft lorry					
Max. total weight	12 to (26,456 lbs)					
Earth covering required for vehicle loading	31.5" – 6' 6.7"					
Groundwater stability	up to middle of tank					
Earth covering required for groundwater stability	31.5" – 5' 10.9"					
Connection	5 x DN 150 (6") + 2 x DN 200 (8") (on top)					





#### **Dimensions**

Volume [l]	Width W [mm]	Length L [mm]	Height H [mm]	Height H <sub>tot</sub> [mm]	Height of dome shaft ht [mm]	Internal Ø of dome shaft [mm]	Weight [kg]	Order no.
16,000	2500	4660	2550	3160	610	650	805	380001
22,000*	2500	6145	2550	3160	610	650	1015	380000
26,000	2500	7045	2550	3160	610	650	1150	380002
32,000*	2500	8530	2550	3160	610	650	1360	380003
36,000	2500	9430	2550	3160	610	650	1495	380004
42,000*	2500	10915	2550	3160	610	650	1705	380005
46,000	2500	11815	2550	3160	610	650	1840	380006
52,000*	2500	13300	2550	3160	610	650	2050	380007
56,000	2500	14200	2550	3160	610	650	2185	380008
62,000*	2500	15685	2550	3160	610	650	2395	380009
66,000	2500	16585	2550	3160	610	650	2530	380010
72,000*	2500	18070	2550	3160	610	650	2740	380011
76,000	2500	18970	2550	3160	610	650	2875	380012

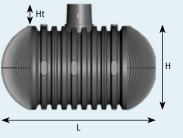
Up to 122,000 litres on request

\*with a second tank dome

### Technical data

rechnical data					
4' 11"					
8 to (17 <b>ž</b> 637 lbs)					
3.5 to (7¾16 lbs) with 2.2 to cast iron cover, 40 to (88¾83 lbs) with telescopic dome shaft lor					
31.5" – 4' 11" vehicle loading 3' 3.4" – 4' 11" lorry-bearing					
up to the middle of the tank					
31.5" - 4' 11"					
5 x DN 150 (6") (or 10 x 5 x DN 150 (6"))+ DN 200 (8") on top; Optionally up to DN 300 (12")					

H<sub>tot</sub>



84 Otto Graf GmbH